

Mdegela, Mselenge (2022) AZURE: A Phase 1/2 Study of BLU-263 as Monotherapy and in Combination With Azacitidine in Patients With Advanced Systemic Mastocytosis. In: 64th ASH Annual Meeting and Exposition, 10-13 Dec 2022, New Orleans, LA, USA..

Downloaded from: http://sure.sunderland.ac.uk/id/eprint/17243/

Usage guidelines						
Please	refer	to	the	usage	guidelines	at
http://sure.sunderland.ac.uk/policies.html				or	alternatively	contact
sure@sunderland.ac.uk.						

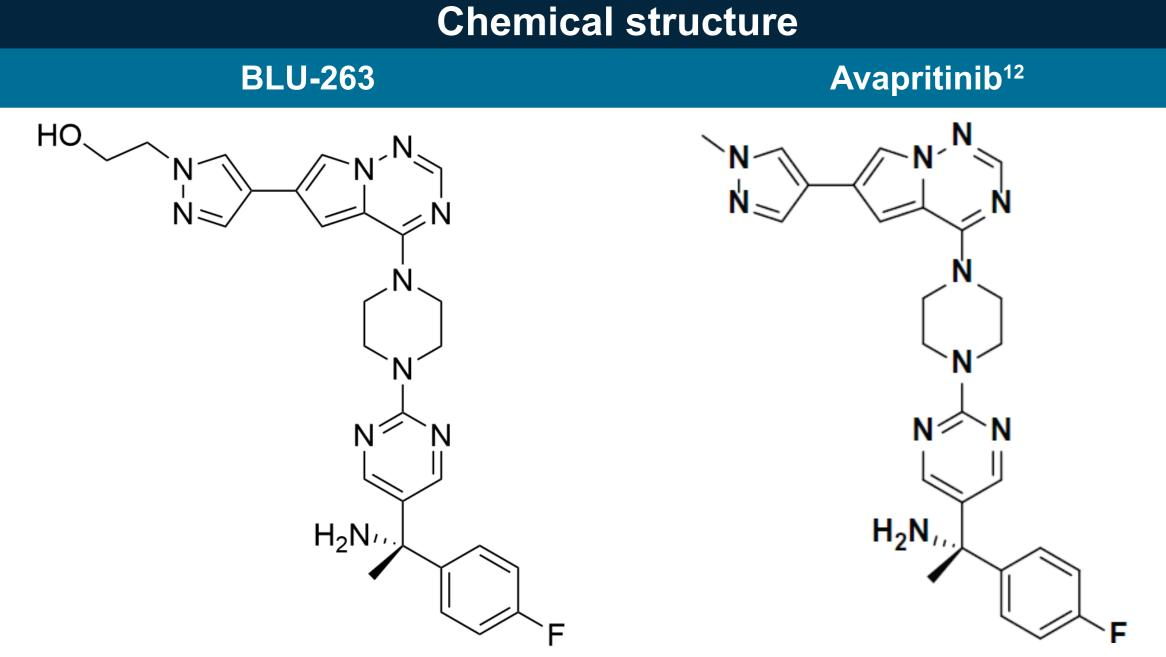
AZURE: A Phase 1/2 Study of BLU-263 as Monotherapy and in Combination With Azacitidine in Patients With Advanced Systemic Mastocytosis

Daniel J. DeAngelo,¹ Andreas Reiter,² Tracy I. George,³ Deepti H. Radia,⁴ Marissa Devlin,⁵ Saša Dimitrijević,⁶ Mikael L. Rinne,⁵ Robyn Scherber,^{5,7} Jason Gotlib.⁸

¹Department of Medical Oncology, Dana-Farber Cancer Institute, Boston, MA, USA; ²Department of Hematology and Oncology, University Hospital Mannheim, Heidelberg University, Heidelberg, Germany; ³ARUP Laboratories, University of Utah, Salt Lake City, UT, USA; ⁴Guy's & St Thomas' NHS Foundation Trust, London, UK; ⁵Blueprint Medicines Corporation, Cambridge, MA, USA; ⁶Blueprint Medicines Corporation, Zug, Switzerland; ⁷UT Health San Antonio, MD Anderson Cancer Center, San Antonio, TX, USA; ⁸Stanford Cancer Institute/Stanford University School of Medicine, Stanford, CA, USA.

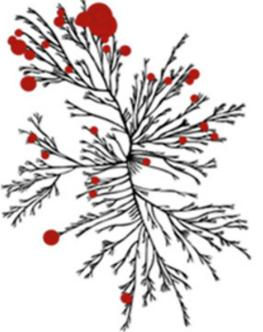
Background

- Systemic mastocytosis (SM) is a rare clonal hematologic neoplasm, driven by the *KIT* D816V mutation in approximately 95% of patients and characterized by proliferation and accumulation of mast cells causing debilitating symptoms and end-organ damage^{1,2}
 Advanced SM (AdvSM) consists of aggressive SM (ASM) mast cell leukemia
- Advanced SM (AdvSM) consists of aggressive SM (ASM), mast cell leukemia (MCL), and SM with an associated hematologic neoplasm (SM-AHN)^{3,4}
- Avapritinib, an oral, highly potent and selective inhibitor of KIT D816V, is approved in the USA and in Europe (after ≥1 systemic therapy) for treatment of adult patients with AdvSM with platelet counts of ≥50×10⁹/L, and midostaurin is also approved in this indication^{5–8}
- SM-AHN, the main AdvSM subtype seen in about 75% of cases, has a high degree of genetic heterogeneity and some patients with high-risk and very high-risk AHNs require additional AHN-specific therapeutic agents, such as hypomethylating agents (HMAs)^{1,9}
- Patients with SM with high-risk and very high-risk AHNs have not been studied for treatment with midostaurin or avapritinib alone due to the aggressive course of their disease.^{10,11} Many of these patients may benefit from combination therapy of a selective KIT D816V inhibitor with an HMA. Low central nervous system (CNS) penetration may allow safer dosing, especially in combination with HMAs with a reduced risk of CNS adverse events



- BLU-263 is an investigational, novel, orally administered tyrosine kinase inhibitor (TKI) with high potency and selectivity towards the *KIT* D816V mutation and high *in vitro* potency in both the biochemical (dissociation constant, Kd=0.24 nM) and cellular (half-maximal inhibitory concentration, IC₅₀=4.3 nM) settings
- BLU-263 has a high degree of selectivity for KIT D816V with minimal CNS penetration, as demonstrated in preclinical studies and two phase 1 studies in healthy volunteers¹³
- Overall, the results from the preclinical as well as clinical studies in volunteers indicate a benefit/risk profile that allows the clinical evaluation of BLU-263 alone and in combination with azacitidine in patients with AdvSM, including high- and very high-risk SM-AHN

BLU-263 – A next-generation KIT inhibitor				
Equivalent potency				
Compound	KIT D816V IC _{₅0} (nM)			
BLU-263	0.20			
Avapritinib	0.22			
Imatinib	>10,000			



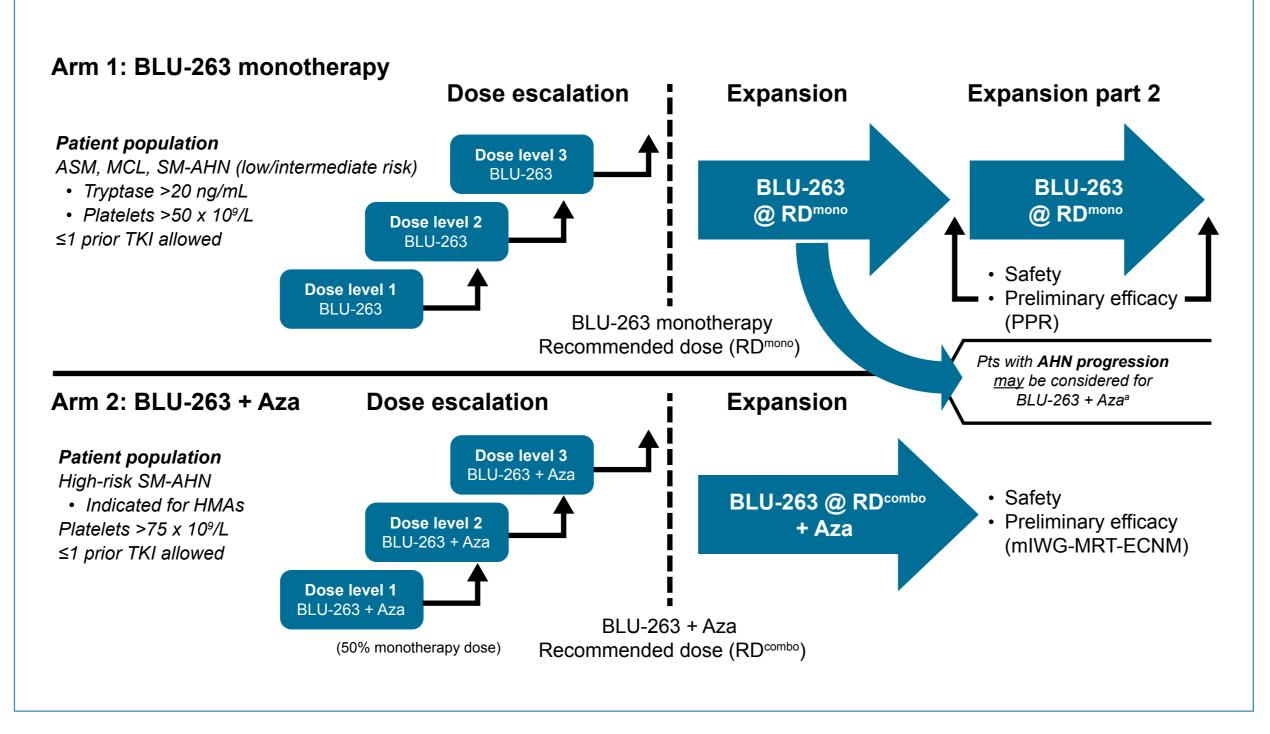
BLU-263 kinome^a

^aKinome illustration reproduced courtesy of Cell Signaling Technology, Inc. (www.cellsignal.com)(CSTI). The foregoing website is maintained by CSTI and Blueprint Medicines is not responsible for its content.

Study objectives and design

 The study has 2 arms: Arm 1 will evaluate BLU-263 monotherapy in all patients with AdvSM, while Arm 2 will evaluate BLU-263 in combination with azacitidine in a selected population of high- and very high-risk SM-AHN patients

Study design

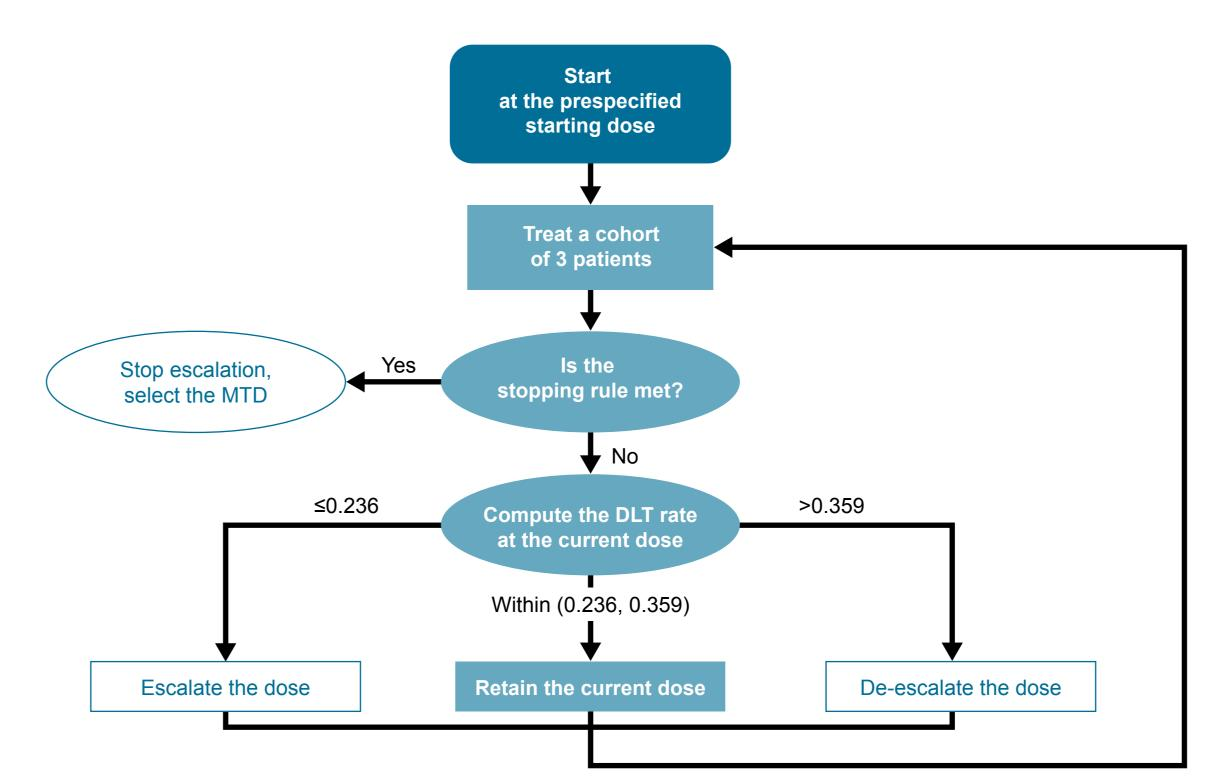


^aThe decision on the need for combination therapy will be adjudicated by the Safety Review Committee. AHN, associated hematologic neoplasm; ASM, aggressive systemic mastocytosis; Aza, azacitidine; HMA, hypomethylating agent; MCL, mast cell leukemia; mIWG-MRT-ECNM, International Working Group-Myeloproliferative Neoplasms Research and Treatment-European Competence Network on Mastocytosis; PPR, pure pathological response; Pts, patients; RD^{mono}, recommended monotherapy dose; RD^{combo}, recommended combination dose; SM-AHN, systemic mastocytosis with an associated hematologic neoplasm; TKI, tyrosine kinase inhibitor.

- Each study arm will involve a dose escalation and expansion phase
- Dose escalation will involve a cohort-based administration of incremental doses of BLU-263 to identify the recommended dose (RD) of BLU-263 monotherapy (RD^{mono}) in Arm 1, and the RD of BLU-263 + azacitidine (RD^{combo}) in Arm 2^a
- Dose expansion will further characterize the safety and preliminary efficacy of BLU-263 RD^{mono} and RD^{combo} in patients with AdvSM
- After determining RD^{mono} in Arm 1 dose escalation and RD^{combo} in Arm 2 dose escalation, patients may be enrolled in the respective dose expansion phases
- Once safety has been established in the BLU-263 monotherapy dose escalation, BLU-263 + azacidine combination dose escalation will be initiated
- Patients will receive azacitidine 75 mg/m²/day on days 1–7 (or days 1–5, and days 8 and 9 [5+2+2 schedule]) of each 28-day cycle
- Patients with SM-AHN receiving BLU-263 monotherapy who experience AHN progression may be considered to receive azacitidine, in addition to BLU-263 at the RD^{combo}
- Dose escalation of monotherapy and combination therapy in both arms will follow the rules of Bayesian optimal interval design (BOIN)
- Using a cohort size of approximately 3 patients, the study will aim for a dose-limiting toxicity rate of ≤30% until a safe and efficacious dose of BLU-263 is reached
- The Arm 2 starting dose will not exceed 50% of the highest BLU-263 monotherapy dose determined to be safe in Arm 1

^aOnly one-third of patients in each dose escalation cohort may have received prior selective KIT inhibitors

BOIN dose escalation design



DLT, dose-limiting toxicity; MTD, maximum tolerated dose.

Key eligibility criteria

Exclusion criteria

• Age ≥18 years

- Eastern Cooperative Oncology Group performance status 0–3
- Patients must have a BM biopsy taken within 35 days prior to C1D1
- Patients receiving antineoplastic therapy 12 weeks prior to initiation of the study drug must have discontinued therapy due to disease progression, refractory disease, lack of efficacy, or intolerance
- For Arm 1 (monotherapy), patients must have a centrally confirmed pathologic diagnosis of AdvSM
- (ASM, SM-AHN^a, MCL^b)^c via BM assessment and per WHO criteria
- For Arm 2 (combination therapy), patients must have 1 of the following centrally confirmed pathologic diagnoses of SM-AHN via BM assessment and per WHO criteria:
- CMML-2
- High- or very high-risk MDS per IPSS-R scoring
- MDS/accelerated phase myeloproliferative neoplasm^o
- MDS with excessive blasts-2^e
- Complex karyotype/mutational profile
- A hematologic neoplasm which is felt to have high-risk disease and has a strong rationale for combination treatment following consultation with the sponsor

Exclusion criteria

- A diagnosis of philadelphia chromosome positive malignancy
- A diagnosis of AML
- Received antineoplastic therapy or an investigational agent within 14 days prior to enrollment
- Received the following therapy within 14 days of screening BM biopsy:
- Radiotherapy
- Any hematopoietic growth factor (except erythropoietin), or requiring growth factors to maintain adequate neutrophil or platelet levels⁹
- Received >1 prior selective KIT inhibitor^h
- Having the following lab abnormalities within 14 days prior to initiation of study drug:
- Alanine aminotransferase and aspartate aminotransferase >3 × ULNⁱ
- Total bilirubin >1.5 × ULN^j
- Serum creatinine clearance <40 mL/min

neoplasm; ULN, upper limit of normal; WHO, World Health Organization.

- Absolute neutrophil count <0.5 × 10⁹/L
- Received prior HMA therapy for the current diagnosis
- Platelet count <50 × 10⁹/L for monotherapy or <75 × 10⁹/L for combination therapy within 4 weeks prior to the first dose of study drug; or receiving platelet transfusions or thrombopoietin receptor agonists within the prior 14 days
 In the monotherapy arm, a myoloid AHN with >10⁹/L blocks in PM or PP.
- In the monotherapy arm, a myeloid AHN with ≥10% blasts in BM or PB

^aSM-AHN deemed not to be a candidate for HMA monotherapy by the investigator; incidental indolent, low-grade lymphoid AHNs (e.g., chronic lymphocytic leukemia) not requiring treatment are eligible. ^bMCL, including those with an AHN component diagnosis, which do not require a C-finding. ^cOther relapsed or refractory, potentially BLU-263-responsive hematologic neoplasms (e.g., those with evidence of aberrant KIT) may be considered for enrollment upon discussion with the sponsor. ^dDefined by blast count >10% in BM OR peripheral blood but not meeting diagnostic criteria of AML. ^e10–19% in BM or 5–19% in peripheral blood. ^fPrior radiotherapy to palliate specific sites of disease may be allowed with the sponsor's approval. ^gPatients on chronic erythropoietin doses, with stable hemoglobin, and whose dose of erythropoietin has not been changed in the prior 28 days are eligible. ^hRefers to prior use of avapritinib or bezuclastinib, but not midostaurin. ⁱ>5 × ULN if associated with clinically suspected liver infiltration by mastocytosis or another disease for which a patient was enrolled. ⁱ>3 × ULN if associated with liver infiltration by the disease being treated or in the presence of Gilbert's Disease, in which case a direct bilirubin >2 × ULN would result in exclusion. AdvSM, advanced systemic mastocytosis; AHN, associated hematologic neoplasm; AML, acute myeloid leukemia; ASM, aggressive systemic mastocytosis; BM, bone marrow; C, cycle; CMML-2, chronic myelomonocytic leukemia-2; D, day; HMA, hypomethylating agent; IPSS-R, International Prognostic Scoring System for Myelodysplastic Syndromes-Revised; MCL, mast cell leukemia; MDS, myelodysplastic syndrome; PB, peripheral blood; SM-AHN, systemic mastocytosis with an associated hematologic

Key study endpoints

Monothe	erapy Arm 1: BLU-263	

Primary endpoints Dose escalation

- RD^{mono}
- Dose escalation & expansion
 Safety and tolerability
- Preliminary efficacy at RD via PPR

Exploratory endpoints

- Dose escalation & expansion
- Changes in *KIT* D816V MAF and other pathway genes in PB and BM
- Dose expansion
- Changes in PROs based on the AdvSM-SAF, PGIS, and EORTC QLQ-C30 tools

AdvSM, advanced systemic mastocytosis; AdvSM-SAF, AdvSM Symptom Assessment Form; BM, bone marrow; DOR, duration of response; EORTC-QLQ-C30, European Organization for Research and Treatment of Cancer Core QoL Questionnaire; IWG-MRT-ECNM, International Working Group-Myeloproliferative Neoplasms Research and Treatment and European Competence Network on Mastocytosis; MAF, mutant allele fraction; ORR, overall response rate; OS, overall survival; PB, peripheral blood; PFS, progression-free survival; PGIS, Patient's Global Impression of Symptom Severity; PK, pharmacokinetic; PPR, pure pathological response; PRO, patient reported outcome; RD^{mono}, recommended monotherapy dose.

Secondary endpoints

Dose escalation & expansion

Time-to-response, OS, DOR, PFS

- ORR for AdvSM, per modified IWG-MRT-ECNM

Proportion of patients pursuing stem cell transplant

Combination Arm 2: BLU-263 + azacitidine				
Primary endpoints	Secondary endpoints			
 Dose escalation RD^{combo} Dose escalation & expansion Safety and tolerability 	 Dose escalation & expansion ORR for AdvSM, per modified IWG-MRT-ECNM PPR PK 			
Exploratory endpoints				

Dose escalation & expansion

- Changes in *KIT* D816V MAF and other pathway genes in PB and BM
- Time-to-response, OS, DOR, PFS
 Proportion of patients transferring to stem cell transplant
- Dose expansion
- Changes in PROs based on the AdvSM-SAF, PGIS, and EORTC QLQ-C30 tools

AdvSM, advanced systemic mastocytosis; AdvSM-SAF, AdvSM Symptom Assessment Form; BM, bone marrow; DOR, duration of response; EORTC-QLQ-C30, European Organization for Research and Treatment of Cancer Core QoL Questionnaire; IWG-MRT-ECNM, International Working Group-Myeloproliferative Neoplasms Research and Treatment and European Competence Network on Mastocytosis; MAF, mutant allele fraction; ORR, overall response rate; OS, overall survival; PB, peripheral blood; PFS, progression-free survival; PGIS, Patient's Global Impression of Symptom Severity; PK, pharmacokinetic; PPR, pure pathological response; PRO, patient reported outcome; RD^{combo}, recommended combination therapy dose.

Summary

- AZURE, a phase 1/2 study, will evaluate the safety and efficacy of BLU-263 given orally as monotherapy in patients with AdvSM, as well as in combination with azacitidine in a selected population of patients with SM-AHN
- BLU-263 is also being studied in HARBOR, a phase 2/3 study comparing the efficacy and safety of BLU-263 + best supportive care (BSC) with placebo + BSC in patients with indolent SM whose symptoms are not adequately controlled by BSC
- To learn more about our clinical trials in the USA, visit blueprintclinicaltrials. com or contact us in the USA at medinfo@blueprintmedicines.com or 1-888-BLU-PRNT (1-888-258-7768), and in Europe at medinfoeurope@blueprintmedicines.com or +31 85 064 400118015445
- For more information visit:



https://clinicaltrials.gov/ct2/show/NCT05609942

References

Gülen T et al. *J Intern Med*. 2016;279:211–228. 2. Valent P et al. *Int J Mol Sci*. 2019;20:2976. 3. Valent P et al. *Blood*.
 2017;129:1420–1427. 4. Valent P et al. *Hemasphere*. 2021;13:5:e646. 5. AYVAKIT[®] (Avapritinib) Prescribing Information.
 www.blueprintmedicines.com/wp-content/uploads/uspi/AYVAKIT.pdf. Accessed October 04, 2022. 6. European Medicines Agency.
 AYVAKIT[®] (Avapritinib) Summary of Product Characteristics. 2022. https://www.ema.europa.eu/en/medicines/human/EPAR/ayvakyt.
 Accessed October 04, 2022. 7. RYDAPT (Midostaurin) Prescribing Information. https://www.accessdata.fda.gov/drugsatfda_docs/
 label/2017/207997s000lbl.pdf. Accessed November 16, 2022. 8. European Medicines Agency. RYDAPT (Midostaurin) Summary of
 Product Characteristics. 2017. https://www.ema.europa.eu/en/documents/product-information/rydapt-epar-product-information_en.pdf.
 Accessed November 16, 2022. 9. Stomper J et al. *Leukemia*. 2021;35:1873–1889. 10. DeAngelo DJ et al. *Nat Med*. 2021;27: 2183–2191. 11. Gotlib J et al. *Nat Med*. 2021;27:2192–2199. 12. Evans et al. *Sci. Transl. Med*. 2017;9,eaao1690.
 13. Dave N et al. *AACR; Cancer Res*. 2021;81: Abstract nr CT122.



3058

Acknowledgements Medical writing support was provided by Mselenge Mdegela, MPhil, and Will Wheddon, MSci, and editorial support was provided by Travis Taylor, MA, all of Paragon, Knutsford, UK, supported by Blueprint Medicines Corporation, Cambridge, MA, according to Good Publication Practice guidelines